# **Demolition & Sorting Grapples G200 GC-series**

G210 GC, G213 GC, G215 GC



### **Features:**

Designed for you

New standard for efficiency

Superior performance

Excellent parts & Service Network

## **Benefits:**

The G200 GC grapple is purposely built to work with excavators that are equipped with a rotatable and tiltable quick coupler. The grapple is ideal to sort out debris, load or unload containers or strip a building before final demolition.

The G200 GC grapples set the standard in efficiency. These grapples are modern yet straight forward in terms of material and technology minimizing your owning and operating cost.

The powerful closing force combined with short opening/closing time ensures short cycle times. GC series grapples deliver high durability as you come to expect from a Cat grapple.

The GC grapples are backed by world class Cat Service. You get full access to Cat's world leading parts and service network, minimizing down time.



# **Cat® Demolition & Sorting Grapples**



The G200 GC Demolition and Sorting grapples brings you the perfect blend of performance and a whole new level of value.

### Maximize your machine's potential

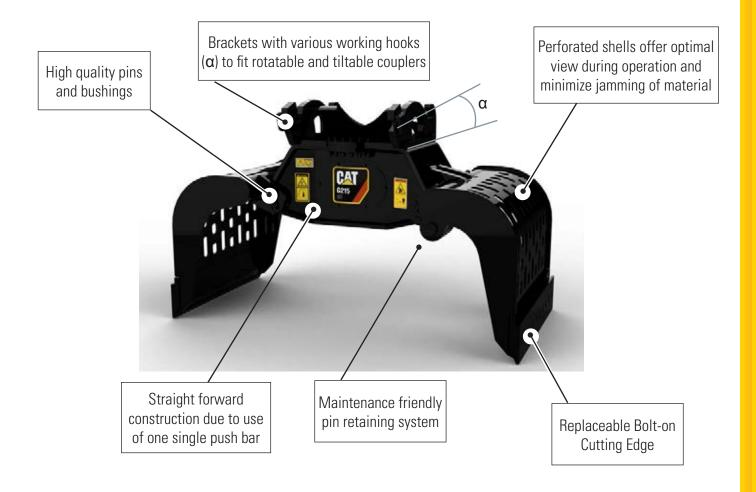
Your excavator, equipped with a rotatable and tiltable quick coupler, is a fully-fledged tool carrier that can perform completely new types of tasks. The machine's field of application is broadened, which means that the job can be done quicker, with improved results. The G200 GC grapple offers a natural extension making your machine even more versatile. You get more out of your machine.

#### **Built for your bottom line**

The GC grapples are built for all those, every day tasks that every work site faces. From sorting out debris to load or unload containers. From reducing long-term operating cost to increasing uptime, these grapples deliver. Cat manufacturing and best-inclass service has never been more affordable.



## G200 GC Demolition and Recycling grapple for rotatable and tiltable quick coupler.



### **Brackets**

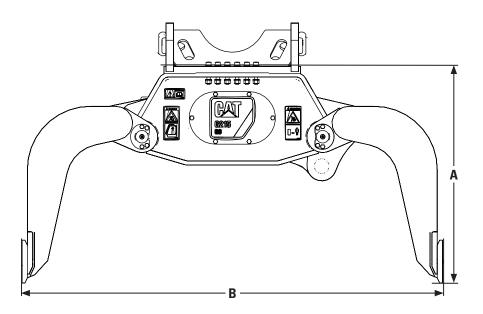
Depending on the brand and coupler angle there are several mounting brackets available:

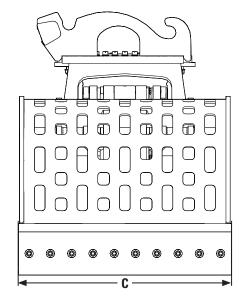
Height H (mm)	Angle (X°)	Weight (kg)	Brand
348	13	190	Engcon
308	10	181	Rototilt
158	-10	158	Engcon
158	-5	147	Rototilt

# **Demolition & Sorting Grapples G200 GC-series for Excavators**

# **Specifications**

G200 GC Specifications	G210 GC	G213 GC	G215 GC
Operating weight	600	667	920
Height, grapple open (mm) (A)	910	910	1015
Shell opening (mm) (B)	1800	1800	2000
Shell width (mm) (C)	850	950	1000
Capacity (L)	400	450	600
Closing force (kN)	36	36	52
Machine matching (tons)	10-15	10-15	15-19
Operating max press Open/Closing (kPa)	35000	35000	35000
Operating Flow Open/Closing (I/min)	60	60	90





## **Matching Guide**

G210 GC	Cat 311-314, M313D
G213 GC	Cat 312-316, M315D, M316D/F, M318F
G215 GC	Cat 315-318, M315D, M316D/F, M318D/F, M320F

Matches are for indication only and depend on machine configuration and application.





Work Tools YouTube Channel

For more complete information on Cat products, dealer services, and industry solutions, visit us on the web at **www.cat.com** 

AEHQ7277 (09-15)

© 2015 Caterpillar - All Rights Reserved

Materials and specifications are subject to change without notice.

Featured machines in photos may include additional equipment. See your Caterpillar dealer for available options.

CAT, CATERPILLAR, their respective logos, "Caterpillar Yellow" and the POWER EDGE trade dress, as well as corporate and product identity used herein, are trademarks of Caterpillar and may not be used without permission.

